PORTAFLOW"300&204 (E






The Portaflow 300 brings a new simplicity to the non-invasive measurement of liquid flow. This clamp-on ultrasonic instrument offers the user quick and accurate flow measurement from outside the pipe.


Micronics engineers have utilised their 15 years experience of developing portable flow measuring instruments to design a compact rugged and reliable unit. The instrument gives a digital readout of velocity or volumetric flow rate and total integrated flow in either imperial or metric units. Outputs include an RS232, 4-20mA and pulse, that enables the user more versatility when collecting application data.


The Portaflow 300 is supplied in an IP68 watertight carrying case which houses the electronics, transducer assemblies and all mounting hardware suitable for most flow applications. A separate carrying case is used when transducer set 'D' is included within the kit of parts supplied.

The instrument is able to work on a wide variety of pipe sizes from 13mm up to 5000mm, simply by selecting the correct transducers and attaching them to the outside of the pipe wall using the hardware provided.


The operation is push button easy, therefore the user is only required to know the pipe dimensions and the type of pipe wall material. All other application parameters can be measured by the instrument itself.







The Portaflow 300 can be applied to both clear and cloudy liquids in any type of pipe including those with composite walls. It is user friendly, compact, lightweight and thanks to modern technology, low cost, both to purchase and operate.



PRINCIPLE

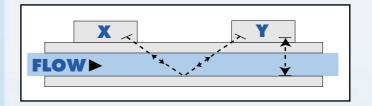
The Portaflow 300 is a Transit Time ultrasonic flow meter designed to work with clamp-on transducers, thus enabling liquid flowing within a closed pipe to be measured accurately, without the need for any mechanical parts to be inserted into the pipe wall or to protrude into the flowing media. When ultrasound is transmitted from transducer X to Y, the speed at which the sound travels through the liquid is accelerated slightly by the velocity of the liquid flowing through the pipe. When transmitted in the opposite direction, the flow of the liquid causes the transmitted sound to decelerate. The subsequent time difference is directly proportional to the flow velocity in the pipe. Having measured the flow velocity and knowing the pipe cross-sectional area, the volumetric flow can be easily calculated. Micronics engineers have developed a measurement technique which has the ability to resolve extremely small time differences down to 25 pico seconds (25x10⁻¹² seconds), thus giving extremely good performance on small pipes or in large pipes with low velocity flows.


ELECTRONICS

The Portaflow 300 electronics are housed in an IP66 enclosure which incorporates the graphic display, keypad, sensor and output facility connections. The Microprocessor driven electronics makes the instrument respond quickly to any instructions given. Programming the unit is carried out by selecting the options displayed in the main menu and by following the simple instructions given. Flow readings can then be achieved on most applications within a few minutes. The use of rechargeable batteries allows the unit to be operated for a period in excess of 24 hours depending on the facilities used. Continuous operation via the PSU is possible while also recharging the battery pack. The graphic display provides flow data in large highly visible characters which can be enhanced by the use of the back light facility, making it possible to read the flow rate from a distance of 5-10 metres away under extremely poor lighting conditions. Error messages, battery status, signal strength, application temperature, time and date are all continuously displayed, as well as flow information in either numerical or graph format, keeping the user fully aware of the measurement process. Languages are available as an option, in English, French or German. They can be supplied on disc to be downloaded via the RS232 or already programmed into the instrument.


TRANSDUCERS

The Portaflow 300 is able to work with four different transducer sets, depending on the application. High temperature sensors are now supplied as standard. The instrument is supplied with transducer sets 'A' and 'B' as standard. Transducer sets 'C' and 'D' are available as options to increase the velocity and pipe range of the instrument. 'D' transducers will work up to +80°C and are supplied seperately with webbing straps. Chains are used to secure the other guide rails to the pipe. Magnetic assemblies are available for the 'B' guide rail only.









FLOW RANGE

Flow range is dependent on the pipe size and the velocity of the liquid being measured. The 4 transducer sets have been specifically designed to cover a wide range of pipe sizes and flow ranges. Transducer set 'C' trebles the velocity range of transducer set 'B', allowing for higher velocity flow to be measured on larger pipes. Transducers can be used in either Reflex or Diagonal mode to provide the performance best suited to every application.


DATA LOGGER

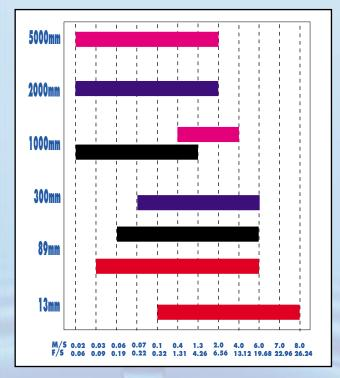
The built in data logger has a 100K memory which is able to log 50,000 readings. Data can be stored in 5 second to 1 hour intervals. Each individual site or application can be programmed with the name of your choice, which makes the stored data easily identifiable when being displayed on the screen or being downloaded. The data for each site is stored in the memory until it has been cleared. The stored data can be displayed on the instrument in text or graph format. The instrument is also capable of downloading the stored data via the RS232 output port to a printer or PC onto a standard spreadsheet.











INDUSTRY TYPES

- Water distribution
- Building services
- Power generation
- Energy management
- Chemical
- Pharmaceutical

- Petro chemical
- Food
- Semiconductor
- Steel
- Light industrial
- Water treatment

USES

- Balancing systems
- Leak detection
- Survey work
- Check system meters
- Environmental monitoring
- Pump efficiency
- Commissioning

- Emergency stand-by
- Meter testing
- Preventative maintenance

PORTAFLOW 300 specification

Electronic Enclosure

IP66 Protection Class Material - High Density Polyurethane

Weight : < 1.5 Kg

Dimensions : 275 x 150 x 55mm

Display : 240 x 64 graphics LCD with backlight Keypad : IP68 16 key tactile membrane

Connectors : Lemo, IP66 protection
Temperature range : 0°C to +50°C operating

: -10°C to +50°C storage

Supply Voltage

Power supply/charger Input : 100-230V AC ±10% @50/60 Hz Max 9 watts

Output : 9VDC unregulated

Battery Pack

Internal Batteries 5 x 4/3 AA Nickel Metal Hydride : 24-30 hrs continuous operating on

fully charged battery cells

Recharge time : 10-16 hours

External battery can be connected to the Portaflow 300 for remote flow monitoring (contact Micronics)

Output/Inputs

Languages (Optional) English/German/French

Display Volumetric flow units : m³, gallons (Imperial and US), Litres

Velocity units : metres/sec, feet/sec

Flow velocity range : 0.02 m/sec... 12 m/sec to 4 significant figures

Total volume : 12 digits forward and reverse

Continuous battery level indication Continuous signal level indication

ERROR messages

Analogue 4-20mA into 750Ω : User definable scaling

Resolution : 0.1% of full scale

Pulse 5 Volts

Max. 1 pulse per second : User definable scaling
Printer/terminal Serial RS232-C : inc handshaking

: User definable scaling

Data Logging

Memory capacity 100K (50,000 data points)

Output Via RS232 or displayed graphically

Logs Block data storage with text and graphic display, transferred to Microsoft Windows or

Micronics user compatible software package (optional)

Transducer Sets

Pipe Size Velocity Range

 "A"
 13 mm to 115 mm (standard)
 0.02...8 m/sec

 "B"
 50 mm to 1000 mm (standard)
 0.02...12 m/sec

 "C" high velocity
 300 mm to 2000 mm (optional)
 0.02...7 m/sec

 "D"
 1000 mm to 5000 mm (optional)
 0.02 7 m/sec

1000 mm to 5000 mm (optional)

Temperature range 'A' 'B' 'C'

Frequency

0.02...7 m/sec

-20°C to +200°C standard

IMHz, 2MHz and 0.5MHz

Pipe Materials

Any sonic conducting medium such as Carbon Steel, Stainless Steel, Copper, UPVC, PVDF,

Concrete, Galvanised Steel, Mild Steel, Glass, Brass Including Lined Pipes - Epoxy/Rubber/Steel/Plastic

Repeatability

±0.5% with unchanged transducer positions

Accuracy

1% or ± 0.02 m/sec whichever is the greater

The specification assumes turbulent flow profile with Reynolds numbers above 4000

Micronics reserve the right to alter any specification without notification